

Welcome to 403 Woodfield Road



Immaculate Brand New Custom 4 Bedroom, 4 Bathroom Detached House in Leslieville Outstanding Craftsmanship, Beautiful Attention to Detail and High Quality Finishes










Open-Concept Living Room with Soaring 10 Foot Ceilings







Spectacular Chef's Kitchen with 6 Burner Gas Cook-Top, Soft-Close Drawers, Jenn-Air Appliances and a Stunning 9 Foot Centre Island with 3" Quartz Top









Walk Out to Back Deck from Open-Concept Dining Area Imported Italian Stone Fireplace Surround and Back Splash









Spacious Master Bedroom with Custom 59" Ensuite Bathtub
Upgraded Staircase Posts and Railings—-LED Pot Lights Throughout









5" Oak Hardwood Flooring, Custom Baseboards and Door Frames
And CAT 5 Upgraded Wiring Throughout





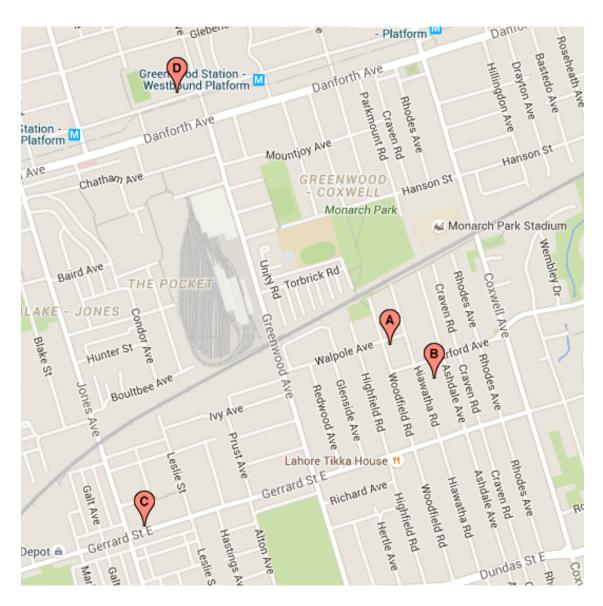




Limestone and Ceramic Tile Flooring Throughout
200 AMP Electrical Service, Tankless Hot Water System and Rough-In for Central Vacuum







Designated Schools

A) 403 Woodfield Rd

B) Roden Public School (Gr JK - 08)	151 Hiawatha Rd	416-393-9555
C) Riverdale Collegiate (Gr 09 - 12)	1094 Gerrard St E	416-393-9820
D) Danforth Collegiate & Tech Institute (Gr 09 - 12)	800 Greenwood Ave	416-393-0620





School Report Cards If it matters ... measure it

You have selected:

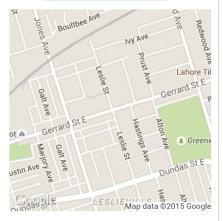
Riverdale Collegiate Institute

Public 1094 Gerrard St E Toronto, ON M4M2A1

Toronto, ON M4M2A1 Phone Number: 416-393-9820

School District: Toronto DSB

Web Site http://schools.tdsb.on.ca/riverdale/



Report Card for Riverdale Collegiate Institute

2013-14 Rank Rank in the most recent five y	ears	198/: 140/		FI Rati	ng	7.1/10	
School Information							
OSSLT count		329					
ESL (%)		1.2					
Special needs (%) 18.2							
Parents' average income (\$)		n/a					
Actual rating vs. predicted based on parents' avg. inc.		n/a					
Academic Performance	2010	2011	2012	2013	2014	Trend	
Avg. level Gr 9 Math (Acad)	3.0	2.9	3.0	3.1	3.0	_	
Avg. level Gr 9 Math (Apld)	2.5	2.3	2.6	2.6	2.4	-	
OSSLT passed (%)-FTE	90.4	86.4	87.0	89.2	85.1	_	
OSSLT passed (%)-PE	41.0	63.3	54.5	51.2	56.7	-	
Tests below standard (%)	17.0	20.4	16.7	15.2	17.2	_	
Gender gap (level)-Math	F 0.1	M 0.1	M 0.1	Е	E	_	
Gender gap OSSLT	M 0.8	M 2.4	F 11.3	F 2.0	F 11.3	_	
Gr 9 tests not written (%)	2.5	0.0	0.9	0.7	1.7	_	

In order to get the most from the Report Card, readers should consult the complete table of results for each school of interest. By considering several years of results - rather than just a school's rank in the most recent year - readers can get a better idea of how the school is likely to perform in the future.

7.1

Overall rating out of 10



